


# £110,000 Leasehold

1 Bedroom, Apartment - Retirement

28, Cornerway Lodge Headley Road, Grayshott, Hindhead, Surrey, GU26 6TN



0800 077 8717







## Cornerway Lodge

Cornerway Lodge is a stylish development of 29 one and two bedroom retirement apartments in Hindhead.

There are a wide variety of shops and places to eat in the village of Grayshott and Cornerway Lodge is ideally located just 400 yards away (less than a 10 minute walk) from these amenities, which include a mini supermarket, delicatessen and post office.

The village offers good transport facilities with a Hoppa bus service with links to Haslemere, Guildford and Petersfield, all of which have main railway stations with links to London and the south coast. Being within a mile of the A3 makes travel to London and Portsmouth easy.

The Lodge manager is on hand throughout the day to support the Owners and keep the development in perfect shape as well as arranging many regular events in the Owners' Lounge from coffee mornings to games afternoons.

A Guest Suite is available for your friends and family to stay in. In addition, you are entitled to use of the Guest Suites at all Churchill Retirement Living developments across the country. Prices are available from the Lodge Manager.

Cornerway Lodge has been designed with safety and security at the forefront. The apartment has an emergency Careline system installed, monitored by the onsite Lodge Manager during the day and 24 hours, 365 days a year by the Careline team. Careline integrated intruder alarm, secure video entry system and sophisticated fire and smoke detection systems throughout both the apartment and communal areas provide unrivalled peace of mind.

Cornerway Lodge is managed by the award winning Churchill Estates Management working closely with Churchill Retirement Living and Churchill Sales & Lettings to maintain the highest standards of maintenance and service for every lodge and owner.

Cornerway Lodge requires at least one apartment resident to be over the age of 60 with any second resident over the age of 55.









### Property Overview

Churchill Sales & Lettings are delighted to be marketing this lovely one bedroom second floor apartment. The property is conveniently located for the lift and Owners Guest Suite and presented in good decorative order.

The Lounge offers ample space for living and dining room furniture and has a feature electric fireplace with attractive surround

The Kitchen is accessed via the Lounge and offers a range of eye and base level units with working surfaces over and tiled splashbacks. There is a built in waist height oven, 4 ring electric hob with extractor hood over. a fridge and a freezer.

The Bedroom is a generous double room with a useful built in mirrored wardrobe and space for additional bedroom furniture if required.

The walk in Shower Room has a handrail, a WC and wash hand basin with vanity unit beneath.

Perfectly complementing the apartment is a useful storage cupboard located in the hallway.







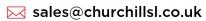
#### Features

- One bedroom second floor retirement apartment
- Convenient for the Owners Guest Suite and Lift
- Good decorative order
- No forward chain
- Fully fitted kitchen with integrated appliances
- Lodge manager available 5 days a week
- Owners lounge & Kitchen with regular social events
- 24 Hour Careline system for safety and security
- Owners private car park
- A Guest Suite is available for your friends and family to stay in. In addition, you are entitled to use of the Guest Suites at all Churchill Retirement Living developments across the country.











### **Key Information**

Service Charge (Year ending 31st May 2024): £3,368.30 per annum.

Ground Rent: £860.97 per annum. To be reviewed

in January 2038

Council Tax: Band D

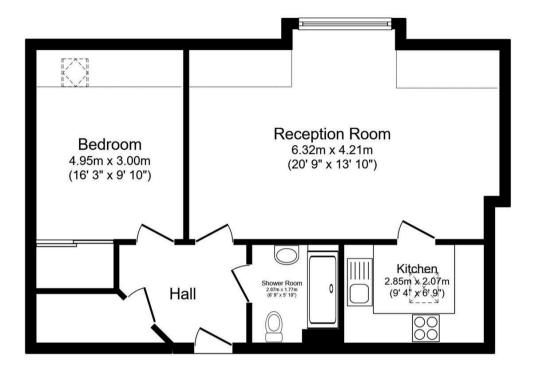
125 year lease commencing 2010

Please check regarding Pets with Churchill Estates Management. Any consents given in relation to pets are subject to the terms of the lease and any further rules and regulations made by Churchill Estates Management

Service charges include: Careline system, buildings insurance, water and sewerage rates, communal cleaning, utilities and maintenance, garden maintenance, lift maintenance, lodge manager and a contribution to the contingency fund.

A 1% contribution of the final selling price to the contingency fund is payable by the Seller upon completion of the sale of the property.

EPC Rating: B



Total floor area 56.0 m<sup>2</sup> (603 sq.ft.) approx

This floor plan is for illustrative purposes only. It is not drawn to scale. Any measurements, floor areas (including any total floor area), openings and orientation are approximate. No details are guaranteed, they cannot be relied upon for any purpose and they do not form part of any agreement. No liability is taken for any error, omission or misstatement. A party must rely upon its own inspection(s). Powered by www.focalagent.com

DESCRIPTION Measurements are approximate and some may be maximum on irregular walls.

CONSENTS We have not had sight of any relevant building regulations, guarantees or planning consents all relevant documentation pertaining to this property should be checked with your legal advisor before exchanging contracts.

Property Particulars Disclaimer: These particulars are intended only as general guidance. The Company therefore gives notice that none of the material issued or visual depictions of any kind made on behalf of the Company can be relied upon as accurately describing any of the Specified Matters prescribed by any Order made under the Consumer Protection from Unfair Trading Regulations, 2008. Nor do they constitute a contract, part of a contract or a warranty.







0800 077 8717



